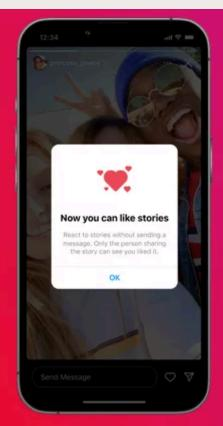


How to Watch Instagram Stories Anonymously Without Logging In



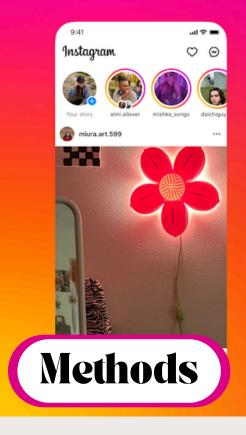




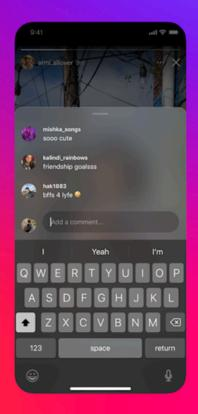
Introduction

In the age of constant social media visibility, privacy has become a growing concern—even for simple actions like viewing Instagram Stories. Whether you're casually checking on a public account or doing research, sometimes you may want to watch Instagram Stories without logging in or revealing your identity.

This guide shows you how to anonymously view Instagram Stories without signing into an account by using safe, reliable, and easy-to-use <u>Instagram Story viewers</u>. Whether you're a casual user, digital marketer, or social media manager, this PDF will help you explore stories securely, discreetly, and ethically.









METHOD 1: USE A WEB-BASED INSTAGRAM STORY VIEWER

<u>Instagram Story viewers</u> are third-party websites that let you anonymously view Stories from public Instagram profiles without logging in. Simply enter the username.

METHOD 2: USE BROWSER EXTENSIONS

Certain browser extensions are designed to help with anonymous story viewing by manipulating how data is loaded. Caution: These tools require installation and may pose privacy risks.





METHOD 3: USE TELEGRAM BOTS TO VIEW STORIES

Open Telegram and search for "Instagram Viewer Bot". Start the bot and enter the public Instagram username. The bot fetches the latest stories and sometimes even highlights or posts.



Conclusion

Watching Instagram Stories without logging in is completely possible—and safe—when you use the right tools. From browser-based Instagram Story viewers to Telegram bots and browser extensions, there are several reliable methods available in 2025 for anonymous, nologin viewing.

Just remember: stick to ethical use, only view public accounts, and never share your credentials with untrusted platforms. When used responsibly, these methods allow you to stay informed, curious, and secure—without compromising anyone's privacy or your own.